¹·Ile MIRCHESKI, ²·Tashko RIZOV

NONDESTRUCTIVE DISASSEMBLY PROCESS OF TECHNICAL DEVICE SUPPORTED WITH AUGMENTED REALITY AND RFID TECHNOLOGY

1-2.Ss. Cyril and Methodius University in Skopje (UKIM), Faculty of Mechanical Engineering, Skopje, MACEDONIA

Abstract: This paper presents nondestructive disassembly process of technical device supported with augmented reality system and RFID technology. During the last few decades, the rapid development of automobiles, electric and electronic equipment, resulted in creation of billions tons of waste. For instance, "around 3 billion tons of waste are generated in the EU each year - over 6 tones for every European citizen. The new recycling/reuse concept uses the nondestructive disassembly process of technical device supported with augmented reality and RFID technology. System includes marking the products with components of interest by using a RFID tag. The products can be marked with a RFID tag that will contain the ID of the product design in the centralized database. The recycling/reuse facilities use this ID to download data relevant for nondestructive disassembly of the product and obtaining the components of interest. The system is modular and extensible in terms of the services and remanufacture offered. The overall system has a forum that is helpful in communication between recycling/reuse facilities and product designers. Augmented reality system offers video presentation when possible to visualize the disassembly process. The database contains valuable data for the product regarding the materials and component of interest used for each of the components in the product. Main objective of this paper is developing of a new recycling/reuse concept by using the nondestructive disassembly process supported with augmented reality and RFID technology.

Keywords: disassembly, reuse, augmented reality, RFID

INTRODUCTION

modern society. This problem is interesting for investigation in this process. for a lot of institutions and scientists. The problem arises from parts inside the assemblies should or must not be destroyed are valuable for reuse, remanufacturing or recycling and should not be deposited, this means that the component can the other materials because they are toxic and need to be discarded in specialized facilities. During the last few decades, the rapid development of automobiles, electric and BACKGROUND electronic equipment, resulted in creation of billions tons of generated in the EU each year - over 6 tones for every European citizen [1]." The extensive usage of personal computers arises the question for the privacy of the data discarded along with the device. Some companies acquire certificate for proper data destruction. The list goes on and every product may or may not have some part that needs to assemblies are created that will discard or obtain these parts

recycling refrigerators because of the environmentally Waste created by obsolete equipment and other machine hazardous CFC-12 or other materials used in the cooling assemblies and white goods becomes actual problem in the process etc. We believe that there is place for improvement

Current legal regulations clearly indicate that the technical the nature of these products. For some reason some of the products should be designed considering the recovery of the product at the end-of-life stage. In Europe, the designers have along with the whole product. Some parts from the product to follow European directives for environment protection such as Directive 2000/53/EC for end-of-life vehicles [2] and 2002/96/EC for waste electrical and electronic equipment be reused avoiding the whole refabricating of the (WEEE) [3]. The designers have to incorporate the directives component. Other products cannot be discarded along with into the product design in order not to pollute the environment or reduce the impact of pollution to a minimum level.

This paper deals with problems on how to reduce hazardous waste. For instance, "around 3 billion tons of waste are substances in products, to prevent pollution of the environment and to incorporate design for the environment early in the product design stage in order to facilitate product dismantling and recovery, and to achieve the quantified targets for reuse, recycling and total recovery.

Augmented Reality (AR) points out to be a good technology for training in the field of maintenance, assembly and be extracted by hand before it is all discarded or recycled for disassembly, as instructions or rather location-dependent reuse of the materials. Facilities for proper recycling of this information can be directly linked and/or attached to physical objects. The products contain a large number of in a proper manner. Because of the different nature of components, such us screws, plugs, etc., and their location is different products there are facilities specialized for each of important from aspect of the product assembly and the products. For example facility for batteries, facility for disassembly. AR-based training takes place with the real recycling of computers and other IT equipment, facilities for physical devices of the training scenario [4]. Based on the

principle of perspective projection, the 3D virtual scene in ARbased assembly and disassembly guiding system is positioned into the virtual world and displayed the specified viewpoint on the specified screen area. All algorithms THE STRUCTURE OF THE MODEL proposed in this paper [5] are utilized by automatically The research presented in this paper is oriented into creating extracted CAD feature's bounding box model of part as input data so they could be implemented for online planning of 3D assembly guiding scenes. One of the most industrial applications in which augmented reality can be applied is disassembly process. In the paper [6], the authors introduce the possibilities of the implementation of augmented reality concept in the disassembly process with goal of shortening includes innovative elements such as: planning of the overall duration of the disassembly process of heating circulation pump assembly.

Zhang et al. [7] proposed a RFID-assisted assembly guidance system in an augmented reality environment. The paper presented a novel research aiming at providing just-in-time the end-of-life stage of the product will give procedure and information rendering and intuitive information navigation, methodologies of applying RFID, infrared-enhanced computer vision, and inertial sensor. Stankovski et al. in the paper [8,9] presented a new way for identification of products/parts and their tracking during the whole life cycle, 1, the proposed model is performed in three main phases. from the manufacture and assembly phase to the disassembly phase. RFID technology is applied on a chosen product, an in-mould labelling (IML) robot. RFID-based integrated method for electromechanical products disassembly decision-making was presented in the paper [10]. Chen et al. shows how RFID technology can be utilized to record and trace the lifecycle information, hence optimizing disassembly process and improving recovery efficiency. This integrated method is highly extensible, and it can be applied to various types of electromechanical products. Mircheski et al. in the paper [11] presented a method for improving the process and cost of nondestructive disassembly of a final product. The method analyzes the nondestructive disassembly by determining a disassembly interference matrix, feasible disassembly sequences, and improved nondestructive disassembly sequences. The innovative element of the nondestructive disassembly method proposed in the paper is integrating the generated conceptual design solutions for a given technical device with a software package developed for determining its improved disassembly sequence embedded within a 3D CAD platform. In this article, a nondestructive disassembly process of a technical device supported with augmented reality and RFID technology is proposed. Different from other methods and strategies, this method uses system which marks the components of interest from the product by using a RFID tag which contains the ID of the product design in the centralized database. The system is modular and extensible in terms of the services and re-manufacture offered. The overall system has a forum that is helpful in communication between recycling/reuse facilities and product designers. Augmented reality system offers video presentation when possible to visualize the disassembly process. Main objective of this

paper is the development of a new recycling/reuse concept by using the nondestructive disassembly process supported with augmented reality and RFID technology.

and implementing of useful novel model for easy nondestructive disassembly process of technical device supported with augmented reality and RFID technology. In this context, the novel model is intended for end-of-life products which consist valuable components or component of interest. The novel model for nondestructive disassembly nondestructive disassembly process in the early stages of the design process; connecting with the production process and product marking with RFID tag which will indicate that the product consists a valuable component of interest; and into order for nondestructive disassembly supported with augmented reality. The overall model is an iterative process that improves the product structure and some valuable components will be reused or recycled. As depicted in Figure

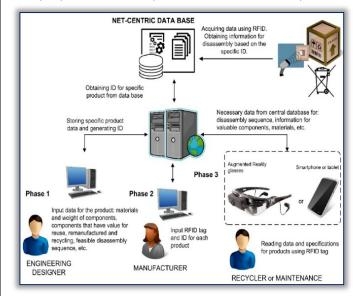


Figure 1. Flowchart of the proposed model for nondestructive disassembly using augmented reality and RFID technology

Phase 1: Planning of the nondestructive disassembly process in the early stages of the design process which includes identification of fastener, component, contacts between parts, materials and weight for the parts by using of 3D CAD file as an input in SolidWorks assembly file of product with extension ".SLDASM". Also, this phase includes the automatic determination of the contact matrix between fasteners and components (FC), automatic determination of the contact matrix between components (CC) for all subassemblies (SA) within the product assembly (A), the disassembly operations, the disassembly interference matrix, all possible disassembly sequences, the improved disassembly sequence by using of developed software presented in the paper [11].

In order to demonstrate the proposed model, the product hair-dryer is used as an example. The main goal of the model is the presentation of the improved non-destructive disassembly sequence supported with augmented reality and RFID technology. Constituent components of the hairdryer are: C_1 =Holder, C_2 =Exit part, housing which is consisted of two components (called C₃=Body part and C₄=Back part), The developed model operates using a Neology Ultra High C₅=Propeller, C₆=Electric motor, C₇=Heating element. A discrete fasteners in the hair dryer are: F_1 =F-Bolt M2x8-3, F_2 =F-Bolt M2x8-1, F₃=F-Bolt M2x8-2, F₄=F-Bolt M2x28-1, and nondiscrete fasteners are: F₅=F5-Virtual (between C1,C3), F₆=F6-Virtual (C1,C6) and F_7 =F7-Virtual (C2,C3). In the Figure 2, the JesterSM, RingmasterSM and Scarborough FairSM as is presented CAD model of the product assembly for hair-dryer and its in Figure 3. constituent elements is shown with exploded view. For simplicity of calculations the abbreviation names for components and fasteners (C_1 , C_2 , ... and F_1 , F_2 , ...) are applied.

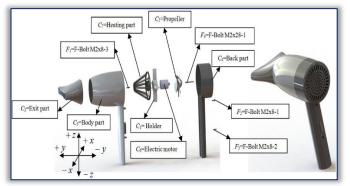


Figure 2. Exploded view and assembly of hair-dryer The electric motor as valuable component of interest for reuse is aim for the disassembly process. The optimal disassembly sequences in according with methodology presented in the paper [11] are:

F2(-y), F3(-y), C4(-y), F4(-y), C5(-y), C6(-y) F3(-y), F2(-y), C4(-y), F4(-y), C5(-y), C6(-y)

The optimal nondestructive disassembly sequence is usually a partial disassembly sequence, because not all disassembly disassembly sequence gives insight into the disassembly cost, the percent of recovered material and other characteristics of the product. The lower the disassembly cost, the higher is the economic effect of the product recovery. The higher is the weight and volume of the recovered materials, the higher is the environmental benefit. These criteria can give important information to the designer in order to compare the design variants and select those that return higher value at product end-of-life and have lower negative effect to the environment.

— Phase 2: The model for nondestructive disassembly process of technical device utilizes RFID technology. Radio Frequency Identification (RFID) is a wireless identification technology consisted of a RFID tag, RFID reader/writer, a RFID antenna and related software. The key advantages of technologies, like for example the barcode are: requirements.

noncontact identification; long-distance reading of tags; simultaneous reading of multiple tags; high automation of the procedure; huge quantity of data can be processed very fast. The main disadvantages of the RFID technology is the limited amount of data that can be stored on a single tag and the price of a tag compared to a barcode sticker.

Frequency (UHF) Class-1 Gen-2 96 bit RFID tag containing a code in XML format. The products are marked with the appropriate RFID tag. The system is based on the software package of Inner Circle Logistics using the software CircusSM,

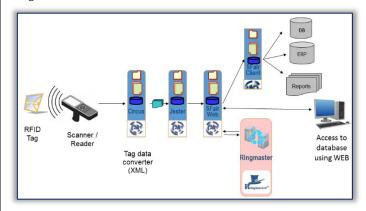


Figure 3. Diagram of the RFID software system architecture CircusSM is a RFID interface software that provides the ability to tie passive RFID tag data to the database utilizing next generation security protocols. JesterSM is an automated data exchange application designed to post data to a net-centric virtual relational database. In the same way that Scarborough FairSM makes data available to a variety of audiences, JesterSM runs in the background and enables smart data transfer capabilities that tie directly to virtually any database. RingmasterSM provides the authentication and control functions for the systems as well as the domain name system (DNS) lookup and other web services. It guarantees the operations return profit. The optimal nondestructive security of the system, ensuring that only those with proper authority can access the information.

When the RFID tag is read by a RFID reader (Figure 4), the read information is transformed in order to access the centralized database and obtain the product ID code and the product design datasheet, such as shown in the Figure 1. The database can be designed in a way to satisfy the needs of each member of the product lifecycle chain. At this point, the product design sheet contains data elements for the product name, manufacturer, dimensions, number of parts, materials of parts, whether the product contains hazardous materials, components of interest, and the most important the disassembly sequence. The recycling facilities can use this ID to download data relevant for nondestructive disassembly of the product and obtaining the components of interest. The manufacturer inputs the necessary data in the database. The this technology compared to other identification design of the database can be adopted to various

the services offered. The system may have forums that will be changes the viewing angle and position relative to the helpful in communication between recycling facilities and product designers.

security of the proposed model. The RFID tag contains only non-sensitive information that can be utilized after accessing a secure database. In that way, reading the information written on the tag during the lifecycle of the product does not present a security risk for the any of the involved parties.





Figure 4. Placement of RFID tag and tag reading

Phase 3: The system offers interactive video tutorials of nondestructive disassembly process and disassemble of valuable components of interest with visualization of the disassembly process supported with augmented reality.

Augmented reality (AR) is a technology that enables digitally stored spatial information to be overlaid graphically on views of the real world [12]. AR allows the user to see the real world. with virtual objects superimposed upon or composited with the real world. Ideally, it would appear to the user that the virtual and real objects coexisted in the same space. Augmented Reality enhances a user's perception of and process of end-of-life product supported with augmented interaction with the real world [13]. The virtual objects display information that the users cannot directly detect with their the information about the nondestructive disassembly own senses. The information conveyed by the virtual objects process of end-of-life product and information regarding the helps a user perform real-world tasks.

The usual 2D technical drawings or 3D video animations of the disassembly process are difficult to understand and challenging to follow. The proposed model uses an interactive video guide superimposed on the real product. The model provides the necessary security of the product The system requires a hand-held device equipped with rear mounted camera, Android or iOS operating systems and access to internet. An animation of the disassembly process is created for the defined optimal nondestructive disassembly sequence from phase 1.

Using the Augment software platform the animation is uploaded to the Augment Manager providing the necessary information and tags. Using the data read from the RFID tag. a link to the 3D model in Augment Manager is generated and the animation is loaded on the hand-held device. The superimposed model in augmented reality is displayed on the screen.

The animation guides the recycler in the process of the nondestructive disassembly step-by-step as shown in Figure

The proposed model is modular and extensible in terms of 5. The system provides with corresponding views as the user product with real motion. The component of interest is highlighted and the corresponding information is displayed. This form of the system design provides the necessary In case of presence of hazardous materials, the animation will provide the procedures for secure disposal. The systems is designed to operate using a hand-held device or a Head-Mounted Display (HUD).










Figure 5. Step-by-step visual guide for nondestructive disassembly operations in Augmented Reality

CONCLUSION

In this paper, a novel model for nondestructive disassembly reality and RFID technology is proposed. Using this model, valuable component of interest can be delivered directly via net-centric database by using of RFID tag and the nondestructive disassembly process will be shown with video presentation in augmented reality.

information by not storing real information to the RFID tag. As a result, this proposed model can improve the percent of recovered material, recovered valuable functional component of interest for reuse, lower negative effect to the environment, biggest recovery profits, easy disassembly process by using of video presentation and augmented reality.

Note

This paper is based on the paper presented at 13th International Conference on Accomplishments in Mechanical and Industrial Engineering – DEMI 2017, organized by University of Banja Luka, Faculty of Mechanical Engineering, in Banja Luka, BOSNIA & HERZEGOVINA, 26 - 27 May 2017.

References

- [1] European Commission, Brussels, Belgium, Life Cycle Thinking and Assessment for Waste Management. From http://ec.europa.eu/environment/waste/publications/pdf/Making Sust Consumption.pdf, accessed on Aug. 6, 2016.
- [2] Directive 2000/53/EC. End-of-life vehicles. European Parliament.
- [3] WEEE Directive 2002/96/EC. Waste Electrical and Electronic Equipment (WEEE). European Parliament.
- [4] Webel, S., Bockholt, U., Engelke, T., Peveri, M., Olbrich, M., Preusche, C. (2011). Augmented Reality Training for Assembly and Maintenance Skills. BIO Web of Conferences, p. 97.1-97.4.
- [5] Chen, C.J., Hong, J., Wang, S.F. (2015). Automated positioning of 3D virtual scene in AR-based assembly and disassembly guiding system. Int J Adv Manuf Technol, vol. 76, no. 5, p. 753–764.
- [6] Tegeltija, S., Lazarevic, M., Stankovski, S., Cosic, I., Todorovic, V., Ostojic, G. (2016). Heating circulation pump disassembly process improved with augmented reality. Thermal Science, vol. 20, no. 2, p. S611-S622.
- [7] Zhang, J., Ong, S.K., Nee, A.Y.C. (2010). RFID-assisted assembly guidance system in an augmented reality environment. International Journal of Production Research, vol. 49, no. 13, p. 3919-3938.
- [8] Ostojic, G., Lazarevic, M., Stankovski, S., Cosic, I., Radosavljavic, Z. (2008). Radio Frequency Identification Technology Application in Disassembly Systems. Strojniški vestnik Journal of Mechanical Engineering, vol. 54, no. 11, p. 759-767.
- [9] Stankovski, S., Lazarevic, M., Cosic, I., Puric, R., (2009). RFID technology in product/part tracking during the whole life cycle., Assembly Automation, vol. 29, no. 4, p.364-370, doi: 10.1108/01445150910987781
- [10] Shaoli, C., Yi, J., Zhu, X., Jiang, H., Ju, W. (2016). RFID-based integrated method for electromechanical products disassembly decision-making. International Journal of Computer Integrated Manufacturing, vol. 30, no. 2-3, p. 229-254.
- [11] Mircheski, I., Pop-Iliev, R., Kandikjan, T. (2016). A Method for Improving the Process and Cost of Nondestructive Disassembly. Journal of Mechanical Design, vol. 138, no. 12, p. 121701-121701-15., doi: 10.1115/1.4034469
- [12] Rizov, T. (2014). Application of Augmented Reality in Interactive Pedestrian Navigation Systems. American Journal of Science and Technology. vol. 1, no.1, p. 11-16.
- [13] Azuma, R (1997). A Survey of Augmented Reality. Teleoperators and Virtual Environments, vol. 6, issue 4. p. 355–385.



ISSN: 2067-3809

copyright © University POLITEHNICA Timisoara, Faculty of Engineering Hunedoara, 5, Revolutiei, 331128, Hunedoara, ROMANIA http://acta.fih.upt.ro