ACTA TECHNICA CORVINIENSIS - Bulletin of Engineering Tome IX [2016], Fascicule 3 [July – September] ISSN: 2067 – 3809



¹József GÁL, ²István Tibor TÓTH

SURVEY OF PASSENGERS' BEHAVIOR TRAVELLING BY PUBLIC TRANSPORT IN SZEGED

1-2 University of Szeged, Faculty of Engineering, 6724 Szeged, Mars tér 7, HUNGARY

Abstract: In Horizon 2020 Program University of Szeged, Faculty of Engineering and Szeged Transport Ltd. as partners involved in the ELIPTIC (Electrification of Public Transport in Cities) [5] project. (Figure 1; 17) Their aim is to learn about more travel behaviour, environmental-friendly passengers point of view and public transport quality in Szeged, the development of electric-powered modes. Participants are more than 30 partners, from different countries include transport operators, authorities, research centres, universities and other organizations. The problems, so that the tasks are similar, but they differ from each other significantly as well due to the local circumstances. After the test, scheduled for the trolleybus-network wireless and more electricpowered modes of development

Keywords: public transport, environmental protection, Szeged, traveling behaviour

INTRODUCTION

Basic idea is extendation of trolleybus and tram modes of electric public transport are covered and network, which makes environmental friendly these will be the basis for analysing the potentials mode of transportation. This paper presents some for upgrading and/or regenerating electric public results of a survey, which based on Smart City transport systems while project (TÁMOP-4.2.1.D-15/1/KONV-2015-0002) integration of electric vehicles into infrastructure. [6]. For this purposes, for investments good to know This approach will overcome the main barriers for environmental friendly transportation looks good further integration of electric vehicles in cities with idea to use electric powered public transportation as existing electric public transport infrastructure by trams or trolleybuses. Problem is the network, and cost-effective principles of double- or even multiinteresting inhabitants' additional possibilities can be interesting as battery often lacking city-wide coverage of charging powered trolleys where there is no network.

efficient for the operator, when a long-term biggest challenges for electro mobility - will be perspective is taken. A number of new vehicle overcome by providing different options for concepts has been introduced over the last years, opportunity innovative technologies are being tested and public transport and/or reducing the size of the required battery energy networks are expected to make a major packs. contribution to the smart grid of the future. Exciting **2. LITERATURE REVIEW** tram-like bus systems, the renaissance of the Europe's bus fleet, which transports 30 billion trolleybus, as well as autonomous electric buses are people per year in the EU, is still approx. 95% examples of the innovation capacity of Europe's diesel-fuelled. Electro mobility is a trend, but a lack public transport sector.



Figure 1. ELIPTIC Project logo

Among the ELIPTIC (Figure 1) partner cities, all ensuring the safe point of view. Two use of this existing infrastructure. In particular, the infrastructure (due to high investment cost) and the Electric public transport can also be highly cost limited driving range of electric vehicles – the two charging along the existing energy management and storage infrastructure thus extending driving ranges

of expensive city-wide charging infrastructure and the limited driving range of electric vehicles are barriers for deployment. But rather than building new and costly stand-alone charging infrastructure, ELIPTIC aims to further electrify road vehicles (in particular buses) using existing electric public transport infrastructure. To date, the only



FH

ACTA TEHNICA CORVINIENSIS - Bulletin of Engineering

demonstration in Europe of electric bus operation be solved. The recently formed DAKK (Southern using tram infrastructure is in Vienna. In order to Great Plain Transport Center Ltd.) has the same exploit the full potential of existing electric public duties of accepting and operating former Tisza transport infrastructure as a basis for further safe Volán Transport Ltd. bus lines and Szeged Transport integration of electric road vehicles, ELIPTIC will Company Ltd. (SZKT) trolleybus and tram lines. provide a range of options for opportunity charging Both companies are state-owned, profit-making along existing infrastructure (en route or at sub- supply obligation in the form of work, but they stations) extending driving ranges and/or reducing work according to local government order too. The the size of the required battery packs. The technical common purpose of transport companies to development in the field of electric storage (e.g. organize transport are available to meet the needs trolley-hybrid-buses equipped with battery and of passengers. The obvious fact that this is an supercapacitors) and power management allow for important task to determine optimum. In the case of new solutions for practical operation. [3; 4]

zero-emission public Furthermore, systems, in particular electric (trolley)bus systems, interests of the passengers are frequencies of are often neglected in national electro mobility vehicles, but this can be financed, which is a investment and research programmes. although significant research efforts are underway central budget, local government budget, and the to develop and demonstrate innovative electric bus price of the tickets, season tickets to passengers are concepts across Europe in real life contexts, public also limited. transport operators and authorities too often launch stand-alone test projects to gain initial experience with electric buses. This trial and error approach can however be inefficient and the likelihood of costly mistakes being made by selecting sub-optimal electric buses and charging station solutions is high. ELIPTIC aims to avoid these pitfalls through a moderated software-based planning process based on validated ELIPTIC use cases and available information and data of demos from outside the project, e.g. through exchange with the ZeEUS Observatory. More and more, public transport operators are not just public transport providers but This survey was made in 2015, which is a star point mobility multimodal travel, often by partnering with Szeged using modern environmentally friendly providers of shared cars or bikes to create a full forms of it. There are hybrid vehicles (powered chain of mobility. ELIPTIC's objective of analysing electricity online or batteries), but offline mode has the potential of multiple-use infrastructure to not been used yet. To learn more about travel habits facilitate seamless multimodal door-to-door electric of passengers gives more information for transport travel (e.g. linking e-bike charging to tram or bus companies (DAKK and SZKT) to develop public infrastructure) will give an important new transport network in Szeged. dimension to clean mobility options. This is also How often do you travel by local public transport important as a shift from individual car traffic can (tram, trolleybus, bus)? – was the question. make a large impact on fossil fuel consumption and Respondents could select one or more options with air quality. By introducing more electric options, mentioning frequency. Optional answers were both mobility and access to urban areas will daily; once or twice a week; once or twice a month; improve. [1; 2]

3. ASSESSMENT OF THE RESEARCH RESULTS

Passengers were asked about the use of the and the 'did not respond' technical categories. frequency of public transport. The respondents said In the case of this survey - inspected 1002 bus, trolleybus or tram, because all three modes of individual measures – can be processed taking into transportation are available in Szeged with account average shows that 94% of the interviewed extensive network. It is a characteristic in Szeged – at least a monthly basis, the services of at least one but not unique in Hungary - that two companies type of public transport in Szeged. However, the are in the service of passengers, during operation numbers in this form distort, since it can be passengers cannot take difference when travelling, assumed that some of them transfer to different but causing significant accounting technical tasks to lines.

companies, very important is operating the control, transport economic -organizational issues as well. Since the And difficult task, since it can disencumber limited

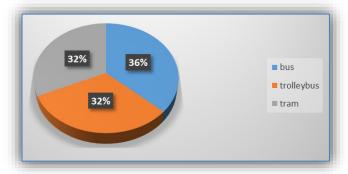


Figure 2. Distribution use of public transport providers. They facilitate seamless of development of public transport development in

> rare and almost never. Respondents could choose just one option. Further options were 'don't know'

> Questionnaire does not focus how

representative is the sample in this respect. A more Figure 5 confirms this, using the tram. Well you detailed examination is suggested.

First approximation can be read from the data which represent big proportion of the major travel (Figure 2 and 6) that the three technology in flows. carriage of passengers cannot be discussed, This can be generalized by the interviewees get real passengers use them about the same proportion. At information in order to organize developments. this stage remains to be seen is the frequency at which significant deflection effect.

Figure 3 shows most of passengers travel on a daily basis (218) by bus, but you can also use other 80 people once a week or several times.

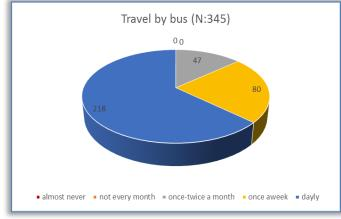


Figure 3. Travel by bus

Figure 4 illustrates similar rates travelling by trolleybus, so the values you see are most likely to suggest that it is also possible the significant overlap between different types of vehicles.

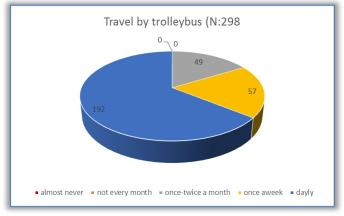
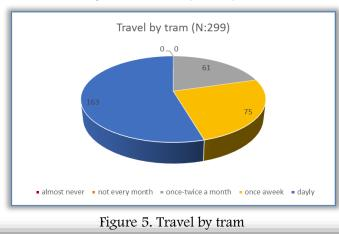


Figure 4. Travel by trolleybus



can see that a lot less trolleybus and tram lines,

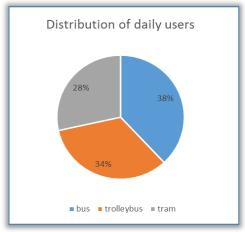


Figure 6. Distribution of daily users

Interesting and useful ideas for the development come from the survey. The interviewees were already among those who have used one form of public transport or even more. The number of respondents are between 529-559, which are among 1002 previously indicated respondents, so answers can be authoritative value, since nearly half of the remaining respondents not or very rarely use the trams, trolleybuses and buses, so that they cannot be of the same regarding the development. Increasing frequency (Figure 7) might appear important and goal to the users, so it's no surprise

that the blue field, characterized by "it is not particularly important" category is below 25%, regardless of the frequency.

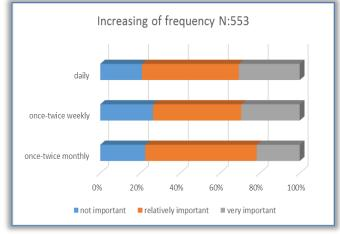


Figure 7. Increasing of frequency

It should be noted that the passenger full demand cannot meet, so unrealistic goal, since the passenger does not want to bear the extra cost - perhaps they do not even think of this. Of course, legitimate expectation, that the service providers follow the utilization of vehicle capacity and usage of vehicles

ACTA TEHNICA CORVINIENSIS – Bulletin of Engineering

(present them to the local government) in order to contact, powered with a battery between networks reach constantly more streamlined and better or in districts where overhead wires cannot be reflecting the changes.

Figure 8 illustrates opinions on the environmental Today's legitimate need to public transport for protection. just a little ratio of the population is people with mobility disabilities also available non-sensitive on this area. Majority of them prefers alternative. Figure 10 illustrates expected daily gas buses instead of diesel powered. Although, the frequency of vehicles for disabled people assuming idea is absolute eligible, it should be noted that the the eventual losses, longer running time is also majority of the buses currently have adequate diesel accepted. ones, so early changes would be a significant additional cost of distributed applications, the lack of promotions should be enforced. In recent years, and DAKK focus significant attention SZKT (otherwise, the law also required) to buy more and more advanced, far under from the limit value emission engines, so with less carbon gas emission in new vehicles.

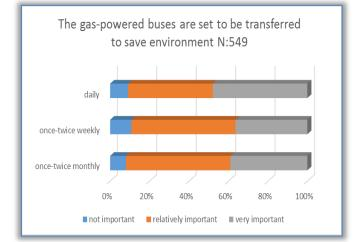


Figure 8. Gas-powered buses

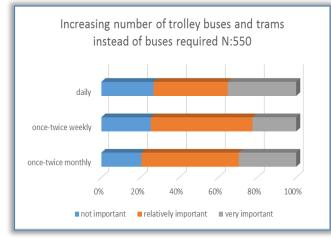


Figure 9. Change buses to trolley and tram

This is a kind of alternative to the next group of answers. Figure 9 shows that for respondents is United Arab Emirates that come from a variety of acceptable alternative expansion of tram and local bus stops are with air conditioning. It is trolleybus network. However, due to the rail interesting that the largest number of travellers on a transport infrastructure development may have a daily basis 'is not particularly important' category, significant footprint and costly. I'd like to point out the proportion of which suggest that these that a tender H2020 is on-going on some extension passengers are familiar with the timetable for the of trolleybus lines in such a way that the vehicles vehicles and to spend less time at stops. without overhead contact line and pantograph

built.

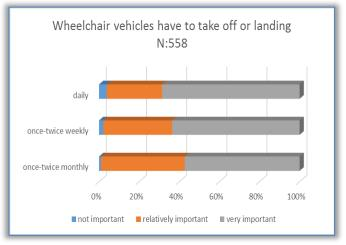


Figure 10. Easy access by wheelchair

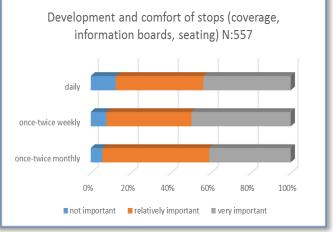


Figure 11. Development of comfort of stops Passenger comfort solutions not only must cover the vehicles. A significant part of the total duration of the trip can be – especially during off-peak hours – long, therefore convenience aspects important. According to Figure 11 shows, that majority of passengers have great importance for weather protection and the to be well-informed. Of course, here also the realities within the boundaries of worth, since they cannot be expected to, as the

ACTA TEHNICA CORVINIENSIS Bulletin of Engineering

Fascicule 3 [July – September] Tome IX [2016]

It is worth a little attention is paid to the Figure 12 types and fares are interesting for passengers as well, since the development of the passenger depending on distance, workday or weekend, etc. In information system is included in it. The responses this case, however, there is also the issue that the received some criticism, and suggest a little passengers - mainly during peak hours - expect differently to understand. Of course, it is important that to the right, forward or use pre-payed ticket, to the information in stops, but less busy places - sometimes different types of ticket or pass. This because of the availability of today's mobile structure only the e-wallet functions may be a technology – public mobile application operation of reasonable solution. passenger information system more realistic, not to mention the cheaper development and less running costs. This - of course - is shared between the experts' opinion, to expect a passenger to have access and use of the mobilnet. Maybe it's becoming less and less possible obstacle.

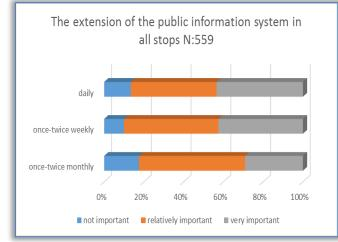


Figure 12. Information system in stops

This view seems to be supported by Figure 13 the distribution of responses published. Practically, more than 70% of those who specifically would like access to the passenger information system by Internet, Smartphone use. From this it can be assumed that the passengers do not poses a significant problem for the query needs to use a device or application.

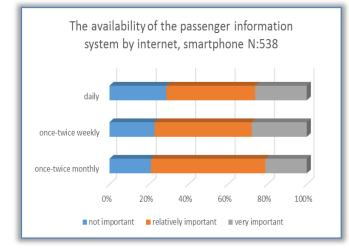


Figure 13. Information system by internet, smartpone Proposed improvements require more or less budget. It is interesting to consider how the views of passengers on fares? (Figure 14) Different ticket

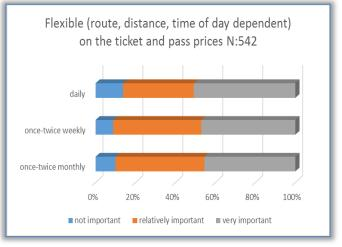


Figure 14. Flexible fares

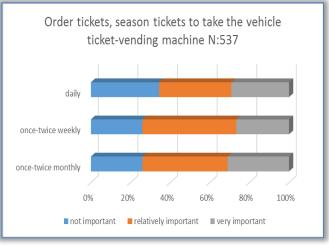


Figure 15. In vehicle vending machines

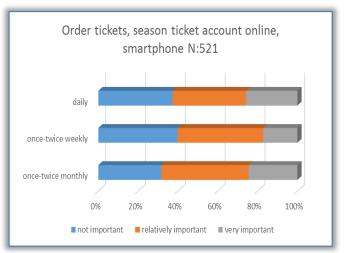


Figure 16. Internet and smartphone sales

4. CONCLUSIONS

It is important for the development of easy purchase tickets or monthly pass. Figure 15 and 16 on diagrams illustrate this development. Despite the fact that the drivers sell for higher price, but it is not the best and not the real solution. The driver will interfere with this activity, distract attention from driving time, and the other passengers not keen on the travel time loss due to delay. Not a new idea, or technical solution, since in many countries also now practice of accepting credit cards often have ticket vending machines at the cabin.

This option is extended by Smartphone or Internet sales option, which is technically already realized in many places. However, you must see and understand paper-based ticket system is used in Szeged, so it is difficult to find the best form of it. The situation is complicated by two transport companies operate in Szeged, so the settlement on the basis of ticket sales and lease parameters should also think about.

Passengers are open to accept and use modern, environmentally friendly technology and it is a common goal for transport companies, local government as well. Operating new trolleybuses combining different bus a trolley lines looks a good idea for the future.

Acknowledgement

This project has received funding from the European Union's Horizon 2020 research and innovation program under grant agreement No 636012



Note

This paper is based on the paper presented at International Conference on Science and Technique based on Applied and Fundamental Research – ICoSTAF 2016, organized by University of Szeged, Faculty of Engineering, in Szeged, HUNGARY, 2 June 2016 **References**

- [1.] A trolibuszok népszerűsítése a városi közlekedés jövőbeli megoldásaként (The trolley popularize future as a solution to urban transport) http://ec.europa.eu/regional_policy/hu/projects/a ustria/promoting-trolleybuses-as-the-future-ofurban-transport 15.03.2016 [1]
- [2.] Communities Grow with Transit 15.03.2016 [2] http://www.springer.com/business+%26+manage ment/operations+research/journal/12469
- [3.] Nagy E., Szabó D. (ed.) Városi közlekedési kézikönyv (Urban transport guide), Műszaki Könyvkiadó, Budapest, 1984.
- [4.] Voß, S. Public Transport. (ed. Borndörfer, R.; Löbel, A.; Reuther, M.; Schlechte, T.; and Weider, S.) Springer. Public Transport 5, 1-2. 2013

http://www.publictransportation.org/benefits/gro ws/Pages/default.aspx 15.03.2016

- 5.] ELIPTIC http://www.eliptic-project.eu/abouteliptic/vision 20.05.2016
- [6.] Vizsgálatok a Szegedi közlekedési elvárásokról primer adatfelvétel alapján (2015), TÁMOP-4.2.1.D-15/1/KONV-2015-0002





ISSN:2067-3809

copyright © University POLITEHNICA Timisoara, Faculty of Engineering Hunedoara, 5, Revolutiei, 331128, Hunedoara, ROMANIA <u>http://acta.fih.upt.ro</u>